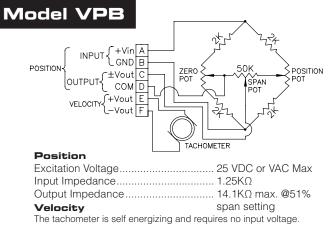
VPB Series Installation Guide

Wiring and Circuit Diagram



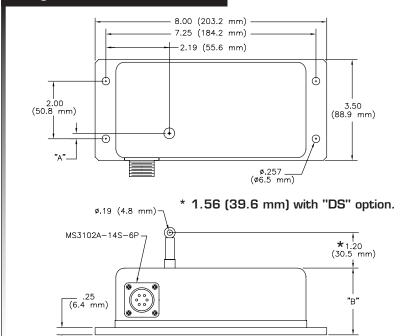
With small blade type screwdriver (.105" max. blade width X .023" max. blade thickness), adjust the Zero and Span controls on the transducer to set zero voltage output and maximum output voltage as follows.

First extend the cable of the transducer (on angular position transducers, rotate shaft) to the desired zero position. Note: The zero position may be set anywhere within the total range of the transducer. Adjust the Zero control so that a zero voltage output is obtained.

Extend the cable of the transducer (on angular position transducers, rotate shaft) to the desired maximum position relative to the selected zero position. The maximum extension from the zero position may require retraction or further extension of the cable. Adjust the Span control for the desired maximum output voltage. Note that the output voltage polarity is directiondependent relative to the zero position. Negative output voltage indicates retraction from the zero position, while positive output voltage indicates extension from the zero position.

Dimensional Information

Ranges to 80" (2000 mm)



| RANGE | DIMENSION "A" | | DIMENSION "B" | |
|--------------|---------------|------|---------------|------|
| | in. | mm | in. | mm |
| 2", 10" | 0.66 | 16.8 | 2.25 | 57.0 |
| 3", 15", 30" | 0.51 | 12.9 | 2.25 | 57.0 |
| 4", 20", 40" | 0.35 | 8.8 | 2.25 | 57.0 |
| 5", 25", 50" | 0.19 | 4.8 | 2.25 | 57.0 |
| 60" | 0.04 | 1.0 | 3.25 | 82.6 |
| 75" | -0.20 | -5.1 | 3.25 | 82.6 |
| 80" | -0.28 | -7.1 | 3.25 | 82.6 |

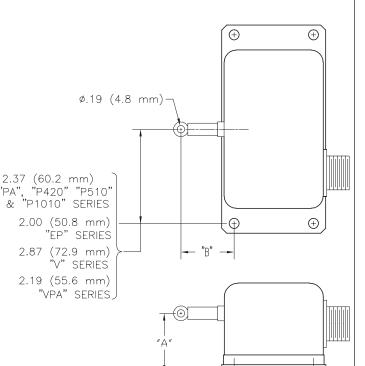
4175 SW Research Way, Corvallis, Oregon, 97333 •Tel: (541) 757-3158 •Fax (541) 757-0858

Standard Series Installation Guide

OPTION "CES" SIDE CABLE EXIT

PA, PB, P420, P510, P1010, EP, V, VP SERIES

| PA, PB, P420, P510, P1010 EP, V SERIES | | | |
|-------------------------------------------|--------------------------------------------------------------------------------------------------------------------------------------------------------------------------------------------------------------------------------------------------------------------------------|--|--|
| DIMENSION "A" | DIMENSION "B"* | | |
| 1.52" (38.6 mm) | 1.28" (32.5 mm) | | |
| 1.68" (42.7 mm)** | 1.28" (32.5 mm) | | |
| 1.84" (46.7 mm)** | 1.28" (32.5 mm) | | |
| 1.97" (50.8mm)** | 1.28" (32.5 mm) | | |
| 2.53" (64.3 mm) | 1.78" (45.2 mm) | | |
| 2.76" (70.2 mm) | 1.78" (45.2 mm) | | |
| 2.84" (72.2 mm) | 1.78" (45.2 mm) | | |
| VP SERIES | | | |
| DIMENSION "A" | DIMENSION "B"* | | |
| 1.58" (40.1 mm) | 1.68" (42.7 mm) | | |
| 1.74 (44.2 mm)** | 1.68" (42.7 mm) | | |
| 1.90 (48.3 mm)** | 1.68" (42.7 mm) | | |
| 2.03 (52.3 mm)** | 1.68" (42.7 mm) | | |
| 2.59 (65.8 mm) | 1.68" (42.7 mm) | | |
| 2.82 (71.6 mm) | 1.68" (42.7 mm) | | |
| 2.90 (73.7 mm) | 1.68" (42.7 mm) | | |
| | EP, V S DIMENSION "A" 1.52" (38.6 mm) 1.68" (42.7 mm)** 1.84" (46.7 mm)** 1.97" (50.8mm)** 2.53" (64.3 mm) 2.76" (70.2 mm) 2.84" (72.2 mm) 2.84" (72.2 mm) VP S DIMENSION "A" 1.58" (40.1 mm) 1.74 (44.2 mm)** 1.90 (48.3 mm)** 2.03 (52.3 mm)** 2.59 (65.8 mm) 2.82 (71.6 mm) | | |



* With "DS" (dust shield) option, add 0.36" (9.1 mm) to "B" dimensions above.

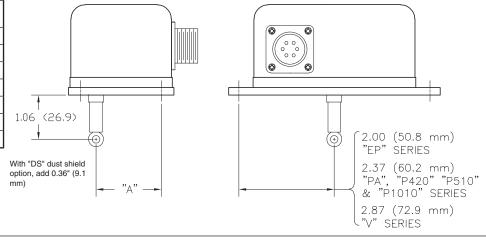
 ** With "HG" (high wire rope tension) option, add 0.375" to dimension shown

for 30", 40" and 50" measurement ranges only.

OPTION "CEB" BOTTOM CABLE EXIT

PA, PB, P420, P510, P1010, EP, V SERIES

| RANGE | DIMENSION "A" | |
|--------------|----------------|--|
| 2", 10" | 1.34 (34.0 mm) | |
| 3", 15", 30" | 1.49 (37.8 mm) | |
| 4", 20", 40" | 1.65 (41.9 mm) | |
| 5", 25", 50" | 1.81 (46.0 mm) | |
| 60" | 1.96 (49.8 mm) | |
| 75" | 2.20 (55.9 mm) | |
| 80" | 2.28 (57.9 mm) | |



UniMeasure 4175 SW Research Way, Corvallis, Oregon, 97333 •Tel: (541) 757-3158 •Fax (541) 757-0858